




- Net Horsepower 63 kW (85 hp)
- Blade Capacity
 1.68 m³ and 1.45 m³
 (2.20 yd³ and 1.90 yd³)
- Operating Weight7874 kg (17,360 lb) STD8210 kg (18,100 lb) LGP





- Full power shift transmission
- Highly efficient torque converter
- Wet-type steering clutches and brakes
- Lubricated track system
- Hydraulic lift, tilt & angle blade
- Left joystick for transmission and steering control

ENGINE

* Make and model	
Type	4-cycle diesel turbocharged,
	direct start, direct injection
** Gross Horsepower @ 2200 rpm	69 kW (92 hp)
*** Net Flywheel power @ 2200 rpm	
Maximum torque @1500 rpm	407 Nm (300 ft lb)
Number of cylinders	4
Displacement	
Bore and stroke	102 x 137.7 mm (4.02" x 5.42")
Lubrication, full flow filtering	full pressure
Number of main bearings	5
Electrical system	12 V
Air cleaner	
	with service indicator

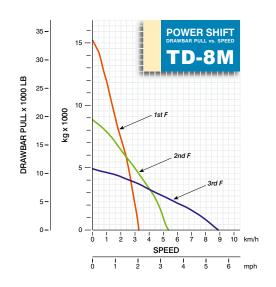
- * Meets EU Stage II and EPA Tier 2 emission regulations
- ** Output of complete engine operating under SAE J1995 conditions
- *** Flywheel power-output of standard engine complete with fan, air cleaner, alternator (not charging), water pump, lubricating oil pump and fuel pump, per SAE J1349

TRANSMISSION & TORQUE CONVERTER

Modular countershaft type full power shift, electro-hydraulically actuated with 3 speeds forward, 3 reverse. Joystick control valve has electric transmisson range shift control for up and down shifting. Single stage 280 mm (11") torque converter with 2.0:1 stall ratio drives to transmission through a permanently lubricated double universal joint.

TRAVEL SPEEDS

Gear	Forv	Forward		erse
	km/h	(mph)	km/h	(mph)
1 st	3.3	(2.0)	3.9	(2.4)
2 nd	5.4	(3.4)	6.4	(4.0)
3 rd	8.9	(5.6)	10.5	(6.5)



STEERING & BRAKING

Single stage planetary type, wet single disc steering clutches. Single disc, wet-type steering brakes. Steering clutches and brakes run in oil and are hydraulically actuated. The left hand joystick controls transmission and steering drive.

Right foot pedal applies decelerator, center pedal applies disc brakes for downhill speed control and parking.

Brakes are spring applied and hydraulically released.

Parking brake is also applied by safety lever.

FINAL DRIVES

Single stage spur-gear drive to sprockets 5.08:1 reduction ratio. Final drive has metal face seals. Operates in oil for long life. Sprockets are replaceable without removing track frames.

TRACK FRAME

Heavy steel box section, rigid mount.

210	LGP
6	6
1	1
casting	casting
lifespan lu	ubricated
	6 1 casting

TRACKS

Lubricated Track System virtually eliminates internal pin and bushing wear.

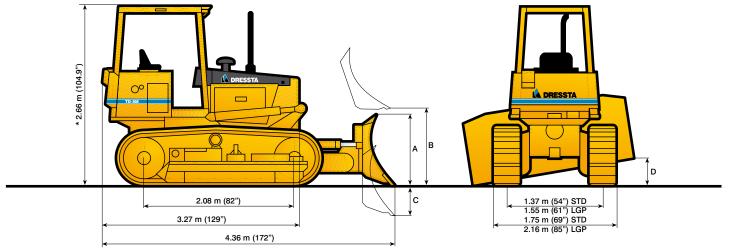
	STD	LGP
Track shoe width	381 mm (15")	610 mm (24")
Track shoes, each side	37	37
Ground contact area	1.59 m ² (2,460 in ²)	2.54 m ² (3,936 in ²)
Ground pressure	48.2 kPa (7.0 psi)	31.7 kPa (4.6 psi)
Strutted track link pitch		165 mm (6.5")
Height of grouser		53.6 mm (2.11")
Track adjustment		full hydraulic
Minimum ground clearand	e	
from bottom face of shoe		323 mm (12.7")
Recovery hitch-height		
from ground to centerline	of clevis	477 mm (18.8")

REFILL CAPACITIES

	Liter	(US gal)
Fuel tank	170	(45)
Cooling system	24.9	(6.6)
Crankcase	10.4	(2.7)
Transmission & steering drive	70	(18.5)
Final drive, each side	9.5	(2.5)

OPERATING WEIGHT

Includes ROPS, hydraulic angle blade, standard equipment a	and full fuel.
STD 7874 kg	(17,360 lb)
LGP 8210 kg	(18,100 lb)



^{*} Dimension includes 53.6 mm (2.11") grouser height Overall height with Cab ROPS - 2.70 m (106.2")

OVERALL DIMENSIONS WITH EQUIPMENT

Type of Track Frame	STD	LGP
Length, with blade and drawbar	4.78 m (15'8")	4.78 m (15'8")
Width, blade angled	2.39 m (7'10")	2.57 m (8'5")
Width, blade straight	2.62 m (8"7")	2.82 m (9'3")

BLADE SPECIFICATIONS

Type of Track Frame		STD		LGP		
Blade capacity, SAE J1265			1.68 m ³	(2.20 yd³)	1.45 m³	(1.90 yd³)
Max. usable track shoe width			432 mm	(17")	610 mm	(24")
Blade dimensions:	 width over end bits 		2.62 m	(8'7")	2.82 m	(9'3")
	- height, struts centered	А	0.94 m	(3'1")	0.84 m	(2'9")
Max. lift, straight		В	0.89 m	(35")	0.89 m	(35")
Max. drop below ground leve	I	С	0.44 m	(17.3")	0.44 m	(17.3")
Max. tilt adjustment		D	0.39 m	(15.2")	0.42 m	(16.4")
Blade angle, either side			259)	25°	

RIPPER SPECIFICATION

Type		
Tool Beam	Shanks	
Overall width 1.44 m (4'9")	Number of shanks per ripper, max 5	
Cross section, height x width 165 x 165 mm (6.5" x 6.5")	Spacing center to center	
Ground clearance under tool beam 658 mm (25.9")	Penetration, max	
Weight	Ground clearance, max. raised	
Complete, including three shanks 510 kg (1,120 lb)	Shank positions (vertical)	
Each additional shank		

HYDRAULIC CONTROL SYSTEM

Pump, tandem gear.	Cylinders, bore and stroke
Output @ 3.45 MPa (500 psi)	Lift (2)
& rated engine rpm	Angle (2)
Relief valve setting	Tilt (1)
Blade lift & ripper	Reservoir with sight gauge, system capacity, right fender mounted,
Tilt	includes cylinders & lines 51 l (13.5 gal)



STANDARD EQUIPMENT

- Air cleaner, dry type, with primary and safety elements and service indicator
- Alarm, back-up, 2 level sound
- · Alternator, 105 A
- Antifreeze, -37°C (-34°F)
- Battery, (1) 12 V, 815 CCA, maintenance free
- Canopy ROPS (SAE J1040) with roof extension, roof headliner, mirror
- Cooling module; includes radiator and transmission oil cooler (side-by-side); isolation mounted
- · Counterweights, front idler
- · Cup holder
- Decelerator right pedal and brake left pedal with safety lock, foot operated
- · Engine hood, solid
- Engine side doors, perforated
- · Fan. blower
- Filters, with "spin-on" elements: engine oil, fuel, power train, equip. hyd.
- Guards: crankcase with pull hook, instrument panel, lights, radiator, transmission, rock deflector, fan, fuel tank bottom and back-up alarm
- · Hitch, retrieval
- Horn
- Hydraulics, 3-spool valve, "T" control
- Instruments:

Gauges: hourmeter, coolant temperature, engine oil pressure, power train oil temperature, voltmeter, fuel

Warning lights: transmission filter service indicator, air filter and hydraulic filter service indicator

- Lights, 2 front, 1 rear, halogen type
- · Muffler, underhood with exhaust pipe and elbow
- Power train diagnostic check panel w/brake release port
- · Protection guard for fuel tank and filler
- · Radiator guard door, louvered
- Seat belt (SAE J386) 3" wide, retractable
- Seat, suspension type with adjustable arm rests
- Starting aid air grid heater
- · Starting, 12 V
- Steering & transmission, left hand single lever control, joystick w/safety lever
- · Strainer, fuel
- Throttle control, L.H. location
- Tools compartment
- Torque converter, single stage
- Track adjusters, hydraulic
- Track chains, sealed & lubricated (LTS) with split master links, 37 links
- Track frame, 6 rollers, 1.37 m (54") gauge, rigid type, lifespan lubricated rollers and ilders, front and rear chain guides
- Track frame covers
- Track shoes, 381 mm (15")
- · Transmission, full power shift, 3 speeds forward, 3 reverse
- · Water separator, fuel system

OPTIONAL ATTACHMENTS

- Air conditioner/heater/pressurizer/defroster
- Angle dozer 1.68 cu.m (2.20 cu.yd), standard width, inside arm w/hyd. tilt & angle
- Angle dozer, 1.45 cu.m (1.90 cu.yd), wide, inside arm w/hyd. tilt & angle
- Battery, cold start, 12 V, 960 CCA
- Cab, ROPS with sound suppression, wipers (4) and washers, mirror, dome light & tinted safety glass
- Defroster fan (for use w/cab)
- Exhaust pipe, forestry (for use w/sweeps)
- · Fan, reversible
- Guards:
 - track roller, std. strength
 - track roller, full length, heavy duty type
- Heater/pressurizer/defroster
- Hood, perforated (blower fan recommended)
- Hydraulics, 4-spool valve w/2 levers ("T" + single), for use w/ripper or auxiliary attachments
- Limb risers, straight (not for use w/cab)

- Mirrors, 2 pcs (for use w/cab)
- · Resonator, exhaust
- Ripper, multi-shank w/3 teeth (provision for 5 teeth)
- Screening package, black painted (Canopy ROPS for screens installation must be ordered)
 - screens, front
 - screen, rear
 - doors and side screens w/third post
- screen, overhead, for upper front lights protection
- Sweeps, front and screen, rear (required for screening pkg. installation)
- Sweeps, front (not for use w/cab)
- Track frame for LGP applications, 6 rollers, 1.55 m (61") gauge, rigid type
- Track shoes:
- 381 mm (15") w/mud relief
- 432 mm (17")
- 610 mm (24")
- Vandalism protection

Specifications subject to change without notice. Illustrations may include optional attachments and accessories and may not include all standard equipment.

NOTE: Low Ground Pressure (LGP) tractors are designed for use in mud, snow and other soft ground applications.

Use in hard or rocky conditions will reduce undercarriage life and can cause damage to components.

DRESSTA Co.Ltd.

Kwiatkowskiego 1, 37-450 Stalowa Wola, P O L A N D tel.: +48 15 813 5252, 813 4556 fax: +48 15 844 4714, 872 0207 www.dressta.com.pl